


TABLE SAW BLADES (WET CUTTING)





EUROPEAN DESIGN & MANUFACTURING OF DIAMOND TOOLS

SOLGA DIAMANT after more than 50 years in the field of diamond tools, provides a wide range of table saw blades, from blades for low-requirement or professional applications to specific applications.

Our commercial-technical team will provide support to ensure the selection of the best option analyzing the work requirement, type of machine and material to be cut.

Use the QR code to directly access the digital

format of SOLGA DIAMANT catalogs and see

our products in detail.

BLADE CHARACTERISTICS

GEOMETRY OF THE STEEL CENTER

The selection of the steel center determinates whether the blade is designed to offer a greater performance or finish in the cut. SOLGA has different types of centers to offer the best solution to your needs.



Opened notch The opened notch favors the cutting speed due to the greater attack that occurs on the diamond and

alloy, due to the gap between the segments.



Narrow notch LACC

Notch designed to achieve the best finish in the cut. As segments are close together, we avoid the jump between segments, therefore, chipping is reduced.



Closed notch Notch designed to increase the performance of the blades. Being smaller the separation between segments, favors its protection and therefore the wear is smaller.



Continuous band BC (with / without laser cut) Notch designed for cutting delicate materials where the level of finish must be very high.

GEOMETRY & DESIGN OF THE SEGMENT

The geometry of the segments defines the different applications of the blade, performance or cutting speed.





TURBO LÁSER

H: 10mm -15mm: For materials with low H: 8 mm -10 mm: For materials where abrasion abrasion, where the speed and ease are prefered requires a straight surface to avoid an additional since there is less lateral friction, improving the blade's advance.

SERIES

Our color identification system will make it easier to recognize the appropriate blade for each applica-tion. Availability from Ø300 to Ø900 (depending on series)

UNIVERSAL USE

LÁSER

erosion.

Solga Diamant has a wide range of table saw blades, designed to cut alternately a huge variety of materials.

ORANGE

Basic series for non-intensive use. It offers a good performance if it alternates in both hard and abrasive materials.

BLUE

Professional series for cutting different materials. Its alternate use on abrasive and hard materials improves cutting quality and increases its performance.

SW

Series designed for cutting all types of material alternately, available with straight segment and turbo-laser. Excellent performance/cost relation.

SPECIAL APPLICATIONS

Solga Diamant has a wide range of wet cutting blades for specific materials, differentiated according to the color band.

Professional series for cutting hard materials. It has a high concentration of diamond that gives a great cutting power.

BLACK BAND

Professional series for cutting abrasive materials. Manufactured with a resistant alloy to avoid premature wear of the segment by abrasion.

YELLOW BAND

Professional series for calcareous materials. Manufactured with a soft alloy to facilitate the regeneration of diamond.

Professional series for delicate materials that require an excellent cut.

OUR RANGE

RECOMENDED

OCASIONAL

APPLICATIONS

COMPACT MATERIALS AND FIBERS SOFT CERAMICS-TILE VITRIFIED CERAMICS **GRES / PORCELAIN GRES** EXTRUDED GRES **KLINKER / FERROGRES POLYESTER / GLASS FIBER** GLASS

	BC	BC	LACC	I
NATURAL STONES	0	•		
ALABASTER				
MARBLE / CALCAREOUS		•	•	
GRANITE				
SLATE				
BASALT				
CALCAREOUS SANDSTONE			•	
SILICIUS SANDSTONE				
PORPHYDE / PUMICE				
CUARCITE / GNEIS				
CORUNDUM		•	•	

CONSTRUCTION

SILESTONE

ARTIFICIAL STONE

SILICIUSN TERRAZZO

CALCAREOUS TERRAZZO

CURED CALCAREOUS CONCRETE

CONCRETE: TILE, BLOCK, TUBE, VAULT

REFRACTORY BRICK 30% ALUMINA


REFRACTORY BRICK 60% ALUMINA

CURED SILICIUS CONCRETE

REINFORCED CONCRETE

BRICK / CERAMIC TILE

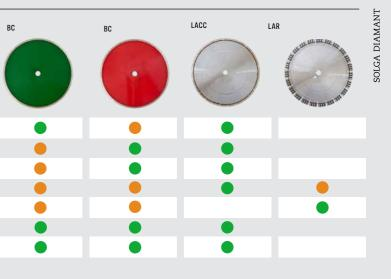
TONGUE AND GROOVE

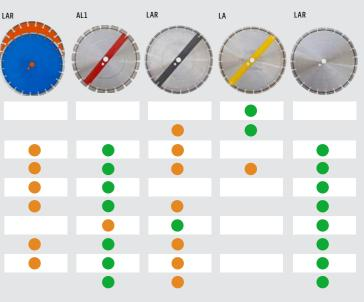


•

RED BAND

CONTINOUS BAND





TOOLS 1. CORE DRILLS 5. DIAMOND BLADES FOR NATURAL 10. SURFACE PREPARATION AND ARTIFICIAL STONES 2. FLOOR SAW BLADES 6. DIAMOND WIRE FOR NATURAL **11. DRY CUTTING BLADES** STONE 3. WALL SAW AND PRECAST 7. POLISHING TOOLS FOR NATURAL **12. TABLE SAW BLADES DIAMOND BLADES** STONE (WET CUTTING) 4. DIAMOND WIRE FOR 8. ROUGHING CUTTERS FOR MARBLE **13. GRINDING RINGS FOR** CONSTRUCTION CALIBRATING AND GRANITE 9. GANG SAW FOR MARBLE AND SANDSTONE



FACTORY / ADMINISTRATION Solga Diamant, S.L. Avda. del Compositor Bizet, 49 08191 Rubí - Barcelona - Spain Tel: +34 (93) - 588 46 26

www.solgadiamant.com

FACTORY / MAIN WAREHOUSE / COMMERCIAL DEPARTMENT Solga, S.L. Avda. del Compositor Bach, 48 08191 Rubí - Barcelona - Spain Tel: +34 (93) - 588 44 00 Fax: +34 (93) - 697 24 42 info@solgadiamant.com MEXICO, WAREHOUSE / COMERCIAL DEPARTMENT Solgamex, S. de R.L. de C.V. Tel: +52 (55) 3420-1611 mexico@solgadiamant.com

